



Summer Holiday Homework

Class –II

2020-21

Child is the Pillar of Society. Our life is what, we make it by our own thoughts and action. Education and learning are most important ingredients to become all that you can be.





Dear Parent,

We thank you for extending your cooperation in making a smooth teaching learning process under the prevailing pandemic situation.

There is a list of activities recommended for our young learners that will provide a good platform to explore new things:

- **1.** Follow a healthy daily routine.
- 2. Follow a time table, fix study hour, playing time, reading time, screen time.
- 3. Meditate and do simple yoga exercises that we learnt during online classes.
- 4. Water plants and feed the birds,
- 5. Spend quality time with grandparents and other family members.
- 6. Help your mother in the kitchen and do simple self management activities.
- 7. Build and improve your vocabulary through cross words, jumbled words, word building.
- 8. Solve riddles and puzzles.





ENGLISH:

Read the stories and write some new words of your favourite story and try to find out their meanings.

Write the name of the favourite character you like the most in a story. You can also draw or paste the picture of that character also write few lines why you like that character.

- More Links for the stories will be provided. Few links are shared at the end.
- To improve hand writing make a separate note book and practice cursive writing. (10-15 pages)
- Read lesson 1 and 2. Revise new words, word meanings, question answer, exercises and worksheets done.
- Learn and revise the poems.
 - 1. Wee Willie Winkie Runs
 - 2. Paddling pool
 - 3. How creature move
 - 4. Good manners
- Practice the worksheets attached.

<u>HINDI</u>

Read three stories from PANCHATANTRA (Hindi). Make flash cards of the moral of the stories.

- More Links for the stories will be provided. Few links are shared at the end.
- To improve hand writing make a separate note book and practice writing (10-15 pages).



- Read lesson 1 and 2. Revise new words, word meanings, question answer, exercises and worksheets done.
- Revise and Learn poems.
 - 1. Nanhi Kali
 - 2. Bachpan
 - 3. Chidiya

MATHS

Revise and practice

- Numbers 1 300.
- Number names 1 100.
- Ascending, Descending.
- Before Between after.
- Odd even
- Tables 2, 3, 4
- Ordinal numbers 1st 20th
- Mental maths

GENERAL AWARENESS

Learn and revise

- Myself
- Body parts
 - i) External body parts
 - ii) Internal organs
 - iii) Sense organs



- My family
- Learn and revise poems
 - 1. Myself
 - 2. Parts of the body
 - 3. My family

LEARNING BY DOING

- 1. Means of transport
 - According to the roll numbers. Draw or paste the picture of the transport on a A4 size sheet.
 <u>Roll No. 1-10</u>
 - Air transport (any 2) Roll No. 11-20
 - Water transport (any 2) <u>Roll No. 21-30</u>
 - Land transport (any 2) Roll No. 31-40
 - Rail transport (any 2)
- 2. Make a family photo frame. You can use old greeting cards, invitation cards, old chart papers, newspapers, shopping bags or any other material available at home. Keep your family photo graph in it.

CREATIVE EXPRESSIONS

Nukkad Naatak - the learner with their family members will prepare Nukkad Naatak (Hindi/English) of 3-4 minutes. <u>Topic-</u> How you spent your time during lockdown period. (Prepare a video).



Link and videos for the stories :

- <u>http://www.openculture.com/freeaudiobooks</u>
- https://flip.it/H6VGt4
- https://youtu.be/Egx3X4925n0
- <u>https://youtu.be/iRmzgxo3QFQ</u>
- <u>https://www.youtube.com/user/ladybirdbooks</u>

Class Teacher

Subject : ENGLISH CLASS-II Name :

NAME THE PICTURE AND COLOUR THE VOWEL IN THE WORD GIVEN:



Subject : ENGLISH **CLASS-II** Name : Q2. WRITE V FOR VOWEL AND C FOR CONSONANT OF THE FIRST LETTER IN THE FOLLOWING WORDS : (Example : First letter P is a consonant) 1. PEN 2. SWINGS. (Example: first letter I - is a vowel) 3. ICECREAM. 4. MARKET. 5. PINEAPPLE. 6. FIRE FLY. **7. MOLE.** 8. MOUSE. 9. HOUSE **10.TENT** 11.LIGHT. 12.MOON. **13.SPELL.** 14.NIGHT 15.GARDEN. 16.STRONG 17.WIGGLES **18.PADDED 19.CRAWL**. 20.SAIL

Subject : ENGLISH CLASS -II Name :

SEE THE PICTURE AND WRITE THE PLURAL FORM OF THE SINGULAR NOUN:



Subject : EnglishCLASS: IIName :

Link: https://youtu.be/1Gf-8iVMr7g

Rhyming words are words that have the same ending sounds.

For eg: 'Big, Wig, Dig, Dig'



Circle all of the words that rhyme with the first word.

face	place	nose	race
boat	fold	coat	float
all	ball	call	will
cave	gave	share	save
jump	happy	bump	lump
day	stay	friend	hay
hole	mole	stole	pick
hot	for	not	cot
cook	look	toll	hook
seed	feed	brick	weed

Subject : English CLASS: II Name :

Follow the steps: Draw and colour the fire fly.



4. Sun 5. Lamp

Project Drawing a firefly. Step 2: Step 1: Draw an oval shape and place Draw the head and the wings. a line in the middle. Step 3: Step 4: Now draw the body as shown. Erase the lines and shapes that you drew in step one. Step 5: Now colour your firefly. Answers for Warm Up 1. Moon 2. Torch 3. Candle

भारतीय विलया भवन मेहता विद्यालय विषय - हिंदी कक्षा - दो नाम-

प्रश्न 1) दिए गए चित्र को देखकर पाँच वाक्य बनाइए।

झू	ला पेइ	ड लड़का	बच्चे	किताब
फ़ु	टबाल	दूरबीन		



भारतीय विद्या भवन मेहता विद्यालय विषय - हिंदी कक्षा - दो. नाम-

वर्णमाला

चित्र को देखकर निम्न वर्ग पहेली में उनके नाम ढूढो और खानों में रंग भी भरो -





सि

क

सी

टी

छ

ल

क्ष



पा

ग

ढ़ी

ᢧ

द

क

ली

ही

रा

ज

म

क

ड़ी

फ

ज

नी

ठ

ग

भ

অ

रे



Ч

ब

ध

र

ती

Ч

ल

पी

ला

ड

म

र

न

गा

ता

ਤ

जी

भ

म

घ

ड़ी









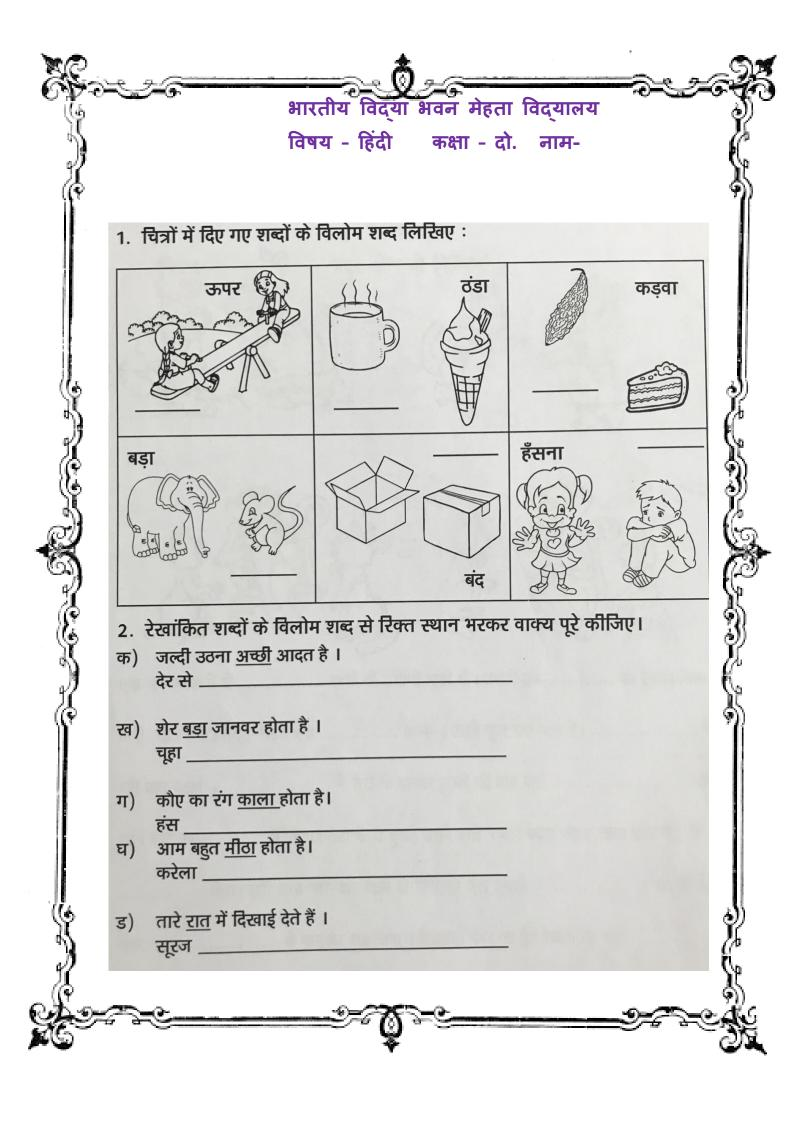






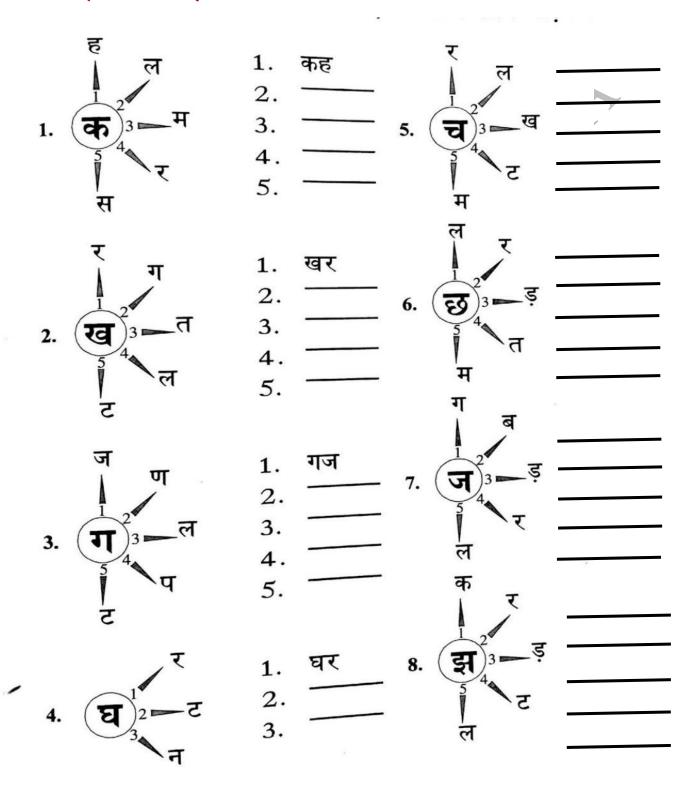






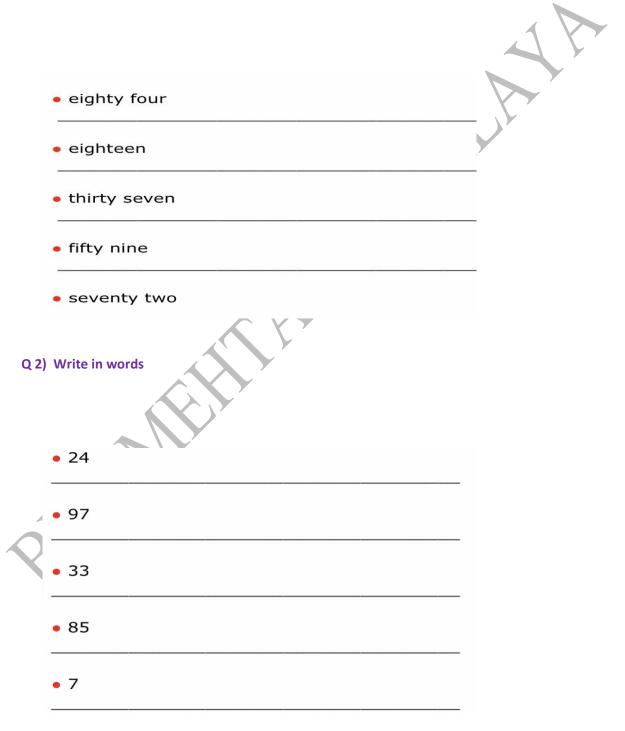
भारतीय विद्या भवन मेहता विद्यालय

विषय- हिंदी कक्षा -2 नाम......(2020-21) गोले में दिए गए अक्षरों को बाहर दिए गए अक्षरों के साथ जोड़ कर नए शब्द बनाइये।



Bharatiya Vidya Bhavan's Mehta Vidyalaya subject – Maths. Class- II Name —

Q 1) Write the numerals for the following numbers.



Bharatiya Vidya Bhavan's Mehta Vidyalaya Subject – Maths. Class. 2. Name -

Q 3). Arrange the following numbers in ascending order.

• 26, 37, 14, 49, 19

• 83, 94, 69, 53, 37

• 20, 70, 85, 40, 90

• 33, 87, 67, 62, 51

Q 4.) Arrange the following numbers in descending order.

15, 85, 65, 63, 74
21, 50, 39, 23, 35

• 39, 59, 69, 29, 97

• 17, 27, 70, 49, 59

Bhartiya Vidya Bhavan's, Mehta Vidyalaya Subject - Maths. Class – II. NAME —

A) Circle all the odd numbers.

68	91	26	43	82	37	14
83	25	54	98	17	69	40
55	70	99	22	81	48	75

B) Circle all the even numbers.

38	57	14	45	96	29	60
72	31	20	62	44	97	82
10	56	43	87	34	78	95

C) Multiple choice questions.

- Choose the greatest even number.
 - a) 14 b) 86 c) 21 d) 93

2) Choose the smallest odd number.

a) 71 b) 52 c) 46 d) 39